

# **ENKELROOF-A 315 EEC (ENKRAEC310)**

## **GENERAL DATA**



### **ROOF FAN WITH ALUMINIUM COWL**

MANUFACTURING FEATURES:

- Protection cowl made of anticorrosive treated aluminum easily removable for motor and impeller maintenance.
- Structure in anticorrosive galvanized steel and support frame for adaptation to the roof with anti-bird protection grid.
- High-efficiency backward-curved blade impeller with self-cleaning system. Reinforced polyamide impeller for models 155, 190 and 220. The rest of the models in aluminum.
- EC technology uses integral electronic control to ensure that the motor always runs at optimal load and ensures efficient energy utilization. It incorporates an external rotor EC motor with high efficiency and low noise level. Speed control through a 0-10V or PWM signal. 230V 50/60Hz single-phase power supply for models 155 to 310 and 400V 50/60Hz three-phase power supply for sizes 355 and 450. IP54 and motor class B insulation.

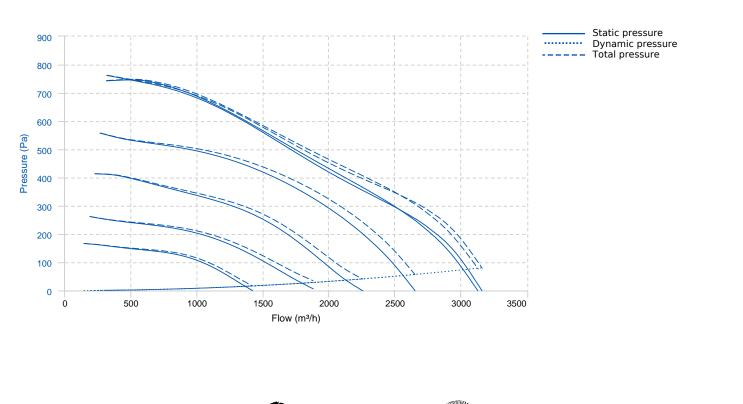
## APPLICATIONS

Designed for deck or roof mounting, they are indicated for:

- Smoke extraction.
- Air renewal in all types of buildings and industries.
- Working temperature range from -25°C to 60°C.

#### UNDER REQUEST

• Fan (size between 250 and 450) with k-factor reading.



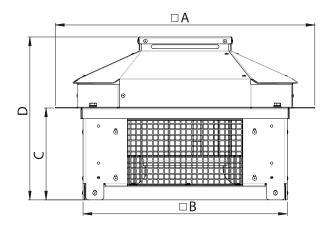
casals

PERFORMANCE CURVE



# **TECHNICAL DATA**





Dimensions (mm)								
А		765	В	601	С	194	D	559

## WIRING DIAGRAM

N٥	Signal Señal	Colour Color	Specification Especificación	
1	L	Brown Marrón	AC 220V-50/60 Hz	
2	N	Blue Azul	AC 220V-50/60 Hz	
3	Pe	Yellow-Green Amarillo-Verde	T	

N٥	Signal Señal	Colour Color	Specification Especificación
1	GND	Blue Azul	T
2	Vsp	Yellow Amarillo	0-10 V/PWM
3	Vcc	Red Rojo	DC 10V
4	FG	White Blanco	12 Pulse/R

DNV

150 900





## ACCESSORIES



**CIRCULAR-CIRCULAR ANTI-VIBRATION FLANGE** BAD 9 (Ø300) REF: 960003459



SPEED CONTROLLER WITH SAFETY SWITCH FOR EEC MOTOR **PMR 25A REF:** PMREEC



**INCLINED ROOF FAN SUPPORT** BTI 570

**CONECTION FLANGE** 

REF: 960003209

AC 300

DEPRESSION DUMPER (HORIZONTAL PLACEMENT) **CMP-HHT 300x310 REF:** CMPHHT3031

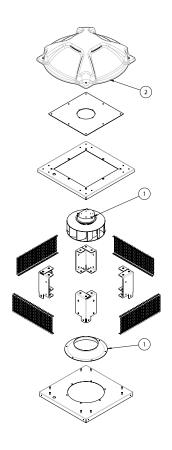


**ENKELROOF VERTICAL DISCHARGE KV ENKELROOF 315 REF:** KVENKR315



**CIRCULAR SOUND ATTENUATOR IN GALVANISED** STEEL SILC-MINI 315 C REF: SILCM315C

## SPARE PARTS





DNV

150 900



	Code	Model	Qt y
1	241353017	MOTOR-FAN+INLET CONE Ø315 230V 50/60Hz	xl
2	279314478A	ROOF COWL ENKELROOF-A-KENTALROOF-A 315	xl



DNV

ISO 900<sup>.</sup>