

REG FILTER



CONSTANT PRESSURE FAN CONTROL

PUSH BUTTONS

The regulator has 4 buttons: ON / OFF, MODE, UP and DOWN. Note: If the backlight is off, the first press turns on the backlight. With the backlight on, the push button functions are as described below.

Basic functions:

• ON OFF:

Short / long press: Select the on / off state of the regulator.

• MODE:

Short press: Selects the auto / manual regulation mode.

Long press: Access parameter mode.

Parameter configuration: With MODE the parameter to be displayed is selected, and with UP and DOWN its value is modified. With ON / OFF the parameter settings are sold, returning to the normal operating mode. See annex for configurable parameters of the REG FILTER regulator.

• UP

Short / long press: Automatic mode: Increases the pressure setpoint (0Pa-10000Pa).

Manual mode: Increase the speed setpoint (0% -100%).

• DOWN:

Short / long press: Auto mode: Decreases the pressure setpoint (10000Pa-0Pa). Manual mode: Decreases the speed setpoint (100% -0%).

Note: If MODE + UP is pressed continuously when powering the regulator, or after a reset, it returns to the values by defect (showing dEFEC on the screen).

Fans





v9.1.0-beta1



CURAT BASIC HEALTH SMART SYSTEM



CURAT BASIC SMART SYSTEM





08/12/2022 19:30:18



Technical data

Code	Model	Weight kg	Connect. diagram
REGFILT	REG FILTER	0,15	1

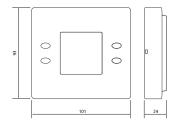


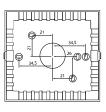


v9.1.0-beta1 08/12/2022 19:30:18



Dimensions





Model

REG FILTER



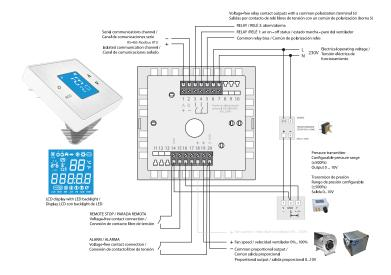


3



Wiring diagram

Wiring diagram Nº 1







08/12/2022 19:30:25